SPECIFICATIONS OF FCV-288

GENERAL

Frequency

Output Power

DISPLAY				
Display Type	10.4" color LCD			
Pixel Number	640 x 480 (VGA)			
Display	Single frequency (50 or 200 kHz),			
	Dual-frequency, Nav data, A-scope,			
	Marker zo	oom, Bottom zoom, Bottom-lock		
Basic Range	5-3,000 m (16-6,000 ft)*			
	*m, ft can b	ft can be selected in the menu		
Alarm	Bottom, Fish (Type, Lebel, Depth),			
	Temperat	ure, Battery		
Language	Chinese, English, Thai, Vietnamese,			
	Indonesian, Spanish, French			
Range Phasing	Up to 2,000 m (6,000 ft)			
Expansion Range	5-200 m (16-600 ft)			
Picture Advance Sp	beed			
	8 steps: stop, 1/16, 1/8, 1/4, 1/2, 1/1, 2, 4			
Pulselength & PRR	0.1-3 ms			
Interface	Input:	RMA, RMC, GLL, GGA, GNS,		
		MWV, VTG, VHW, MTW, MDA,		
		HDT, HDG		
	Output:	DBS, DBT, DPT, MTW*, TLL*,		
		VHW*		
		* External data required.		
ENVIRONMENT				
	15°C to	155°C		
Temperature	-15°C to +55°C			

IPX2 (front), IPX0 (rear)

50 and 200 kHz

1/2/3 kW

POWER SUPPLY 12-24 VDC, 20 W

EQUIPMENT LIST

Standard

1. Display Unit FCV-288 2. Installation Materials and Standard Spare Parts Option 1. Speed/Temperature Sensor ST-02MSB (Thru-hull, bronze), ST-02PSB (Thru-hull, plastic), T-02MTB (Transom, bronze), T-02MSB (Thru-hull, bronze), T-03MSB (Thru-hull, bronze) 2. Connector Kit for Connection of Speed & Temperature Sensor or Temperature Sensor 3. NMEA cable MJ-A6SPF0003-050C (5 m) CO-SPEVV-SB-C 2P x 0.2LF (5/10/15 m) 4. Rectifier PR-62 Transducers 1. Specify when ordering 1 kW 50 kHz: 50B-6/6B, 50B-9B 200 kHz: 200B-5S 50/200 kHz: 50/200-1T 2 kW 50BL-12HR 50 kHz: 200 kHz: 200B-8/8B

3 kW	50 kHz:	50BL-24HR	
	200 kHz:	200B-12H	
2. For retro	fitting only		
2 kW	50 kHz:	50B-12, 50BL-12	
3 kW	50 kHz:	50F-24H, 50BL-24H	

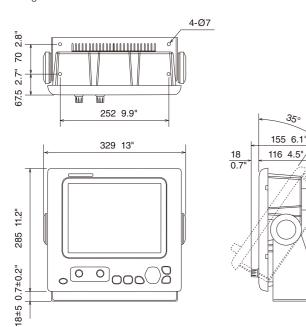
COLOR LCD FISH FINDER



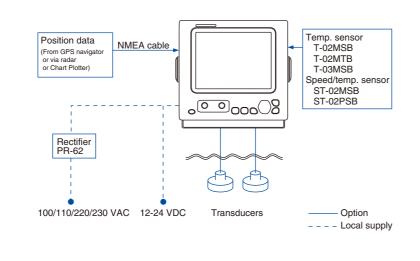
DISPLAY UNIT

6.6 kg 14.6 lb

Waterproofing







SPECIFICATIONS SUBJECT TO CHANGE WITHOUT NOTICE All brand and product names are registered trademarks, trademarks or service marks of their respective holders

 FURUNO ELECTRIC CO., LTD.
 FURUNO ESPAÑA S.A.

 Nishinomiya, Hyogo, Japan
 Madrid, Spain

 www.furuno.com
 www.furuno.es

 FURUNO U.S.A., INC.
 Camas, Washington, U.S.A.

 Camas, Washington, U.S.A.
 Hvidovre, Denmark

 www.furunousa.com
 Hvidovre, Denmark

 FURUNO (UK) LIMITED
 Havant, Hampshire, U.K.

 Havant, Hampshire, U.K.
 Www.furuno.no

 FURUNO FRANCE S.A.S.
 FURUNO SVERIGE AB

 Bordeaux-Mérignac, France
 Wastra Frölunda, Sweden

 www.furuno.fr
 Www.furuno.se

 FURUNO ESPAÑA S.A.
 FURUNO FINLAND OY Espoo, Finland www.furuno.efi

 FURUNO DANMARK A/S
 FURUNO POLSKA Sp. Z o.o Gdynia, Poland www.furuno.dk

 FURUNO NORGE A/S Alesund, Norway www.furuno.no
 FURUNO EURUS LLC St. Petersburg, Russian Federation www.furuno.com.ru

 FURUNO SVERIGE AB
 FURUNO SVERIGE AB

FURUNO DEUTSCHLAND GmbH Rellingen, Germany www.furuno.de FURUNO HELLAS S.A.

RICO (PTE) LTD

www.rico.com.so

Catalogue No. E-412



12025SK Printed in Japan



www.furuno.com

The FCV-288 provides you with true versatility of information to help you fish efficiently.



Model FCV-288

- >10.4" high performance color LCD Fish Finder for professional fishermen
- FURUNO Digital Filter technology delivers crystal clear target presentation
- 1/2/3 kW powerful output power
- ► Choice of 50 kHz/200 kHz transducer
- Ease of operation by automatic control of range and gain
- Post-processing gain control applies to all existing returns on the display
- White Edge/White Line features Discriminate fish lying near the bottom

FURUNO Digital Filter Technology

FURUNO digital filter optimizes the gain to obtain highly defined images of underwater conditions. The FCV-288 can clearly show target fish close to the seabed. The digital filter also eliminates noise to deliver sharp and detailed echo presentation, achieving detection of fishing reef ad even individual fish with absolute clarity.



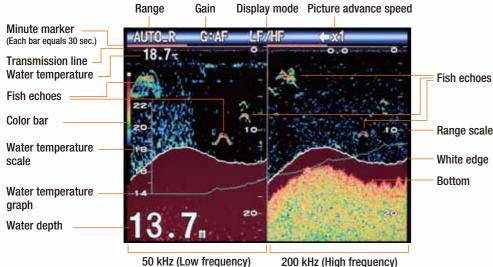
Offering a broad variety of presentation modes with fast and simple operation

There are four basic operation modes: Single (50 or 200 kHz), Dual (50/200 kHz), Zoom (Marker Zoom/Bottom Zoom/Bottom Lock) and Nav. Other features include White Edge/Line, White Marker, A-Scope, Alarm (fish, depth or temp) and Temperature graph.

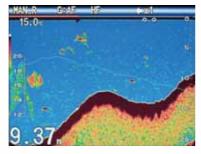
For operation simplicity, an Auto mode is provided.

Dual frequency

The 50 kHz picture appears on the left, the 200 kHz picture on the right. This display is useful for comparing the same picture with two different frequencies.

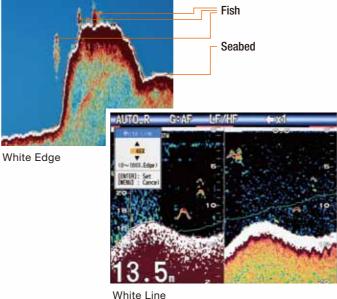


Single frequency (200 kHz)




White Edge/White Line

The top of the seabed is displayed in white to easily discern seabed structure from bottom fish returns. While conventional bottom discrimination function called "White Line" is applied to the strongest echoes, the White Edge function enhances the discrimination of bottom fish and seabed by painting a very thin line above the bottom contour regardless of gain setting or display color.



Post-processing Gain Control

With the FCV-288's Quick Gain Control, changes you make to Gain setting are applied not only to new echoes, but also to all past echoes on the screen. You can compare past and current echoes under the same gain setting. Because the changes are applied to both new and existing returns, you can quickly and easily determine the right gain setting for your conditions.

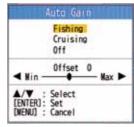


Gain: 5

The difference of sounding between 50 kHz and 200 kHz

Transducer options are offered in 200 kHz or 50 kHz. The 200 kHz is advantageous to find fish in shallow water or to discriminate fish from water contamination. It is suitable in most echo sounding over the continental shelf. The 50 kHz transducer is recommended for deeper range fishing or detecting if the bottom conditions are soft or hard.

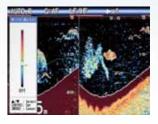
Frequency	Resolution	Beamwidth	Detection range	Bottom tail
50 kHz	Low	Wide	Deep	Long
200 kHz	High	Narrow	Shallow	Short



200 kHz (High frequency)


White Marker

The white marker displays a specific echo color in white. This feature is useful for emphasizing echoes having a specific strength.



A-Scope

The A-Scope picture on the right side of the screen shows an instantaneous echo envelope at each ping, clearly showing echo differentials and positional relationship. This is useful for closer observation of target depth.



Bottom Lock

The bottom lock display provides a normal picture on the right half of the screen and a wider layer in contact with the bottom is expanded onto the left half of the screen.

This mode is useful for detecting bottom fish.

