FURUNO

12.1" COLOR LCD DISPLAY SEARCHLIGHT SONAR



(Frequency 60/88/150/180/240 kHz)



Smart features for productive fishing

Incredibly fast training speeds means less tracking failures

NEW

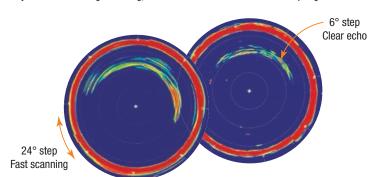
Faster motor delivering quicker training speeds

Quick train speeds allow the sonar display to be refreshed at a faster rate, aiding in earlier detection of fish and obstructions.

■ 6 step angles for training speed adjustment according to user's needs

The CH-500 sonar is one of the most comprehensive and fastest sonars of its kind. It provides six selectable step variations (6°, 12°, 15°, 18°, 21° or 24°) for high scanning speed that can cover sector widths from 24° to 360° in a couple of seconds. Thanks to its high training speeds, the CH-500 can rapidly scan a large area providing the ultimate fishing and navigational experience.

Expert tip: When moving fast, you can use a wider step angle in order to get a glimpse of the surrounding area. If you detect something interesting, slow down and switch to a decreased step angle for clearer echoes.





Full Circle Scanning Period(s) in seconds


No.		1	2	3	4	5	6	7	8	9	10	11	12	13	14	15
Range (m)		10	20	40	60	80	120	160	200	250	300	400	500	600	800	1000
Step Angle	6°	3.7	3.7	3.7	5.0	6.6	9.8	13.0	16.2	20.2	24.2	32.2	40.2	48.2	64.2	80.0
	15°	3.3	3.3	3.8	4.5	5.1	6.4	7.6	8.9	10.5	12.1	15.3	18.5	21.7	28.1	34.5
	24°	3.1	3.1	3.4	3.9	4.2	5.0	5.8	6.6	7.6	8.6	10.6	12.6	14.6	18.6	22.5

Built-in motion sensor provides stabilized target presentations in rough sea conditions

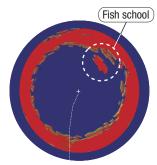
The CH-500 searchlight sonar is the first of its class to have integrated motion sensors. In rough seas, vessels tend to move in every direction. This movement can cause inaccurate target information to be displayed. The role of the integrated motion sensors is to precisely compensate for those negative effects and provide accurate data to the user.

On the picture: You can see that once the stabilizer is activated, the bottom echo recovers its circular shape. The sonar is then able to provide accurate data even if the vessel is pitching and rolling. Thanks to its integrated motion sensors, the CH-500 is able to detect fish that didn't appear with the non-stabilized echo.

Stabilizer OFF









Reverberation reduction

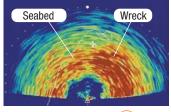
crisp and clear.

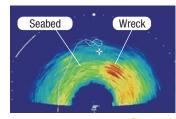
The reverberation reduction offers better understanding and a better appreciation of the nature of detected echoes. On the right is an example of how the reverberation reduction function highlights the wreck from the surrounding seabed.

easy to understand. The higher resolution display yields a presentation that is

*The echo may be subject to interferences from other Fish Finders

*Schools with excessivly high density may appear with a weaker echo color





Noise reduction off

Noise reduction on

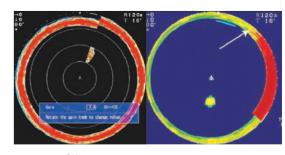


Quick Gain Control

With the CH-500, the value of the changed gain is instantly applied to the whole circle and all echoes are affected, allowing you to quickly react.

With the Quick Gain Control, even in deep areas that slow down the scanning speed, there is no need to wait for the next passage of the searchlight and miss precious information.

This new function is also extremely valuable if the fish are moving fast and need to be tracked rapidly.



CH-500 **Current models**



Audible target detection*

The CH-500 also features fish and obstacle audio signals depending on the nature and the size of the detected object.

Whether there are air bubbles, fish schools or seabed, the emitted sound is unique. It is now easy to differentiate the fish schools from the seabed they are moving next to, allowing for better comprehension of the surrounding environment for more productive fishing. This feature shows its usefulness during long sea trips, as it frees the user from continuously watching the screen.

*Optional Loudspeaker required

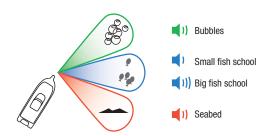

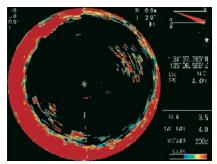


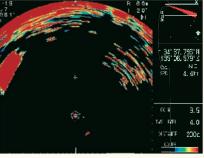
Figure out intuitively what is detected by differenciating their sound with the audible target detection



Horizontal



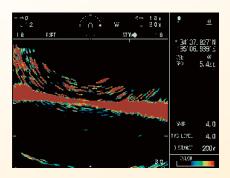
Horizontal scan



Horizontal scan (zoomed)

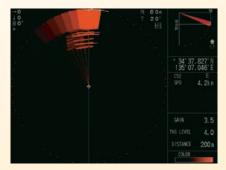
A full circle scan (360 degree), provided by a rotating transmitter, detects fish schools around the vessel. (Horizontal scan zoom mode also available)

Vertical



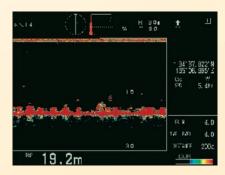
The Vertical scan paints the bottom profile within a user-specified vertical plane in any direction.

Full-circle A-Scope



The Full-circle A-Scope mode shows the last detected echoes with one single color. The more opaque the color, the stronger the echo. The strength of an echo is clearly shown and it becomes easier to understand the nature of this echo.

Echo sounder



When fully retracted, the vertically tilted transducer can locate fish schools and seabed straight down at high speeds.

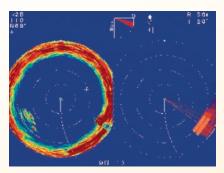
Combination displays

Half-Horizontal + Vertical

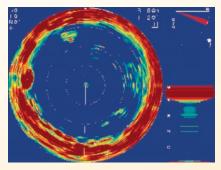
Horizontal + Vertical

Horizontal + Vertical

A Vertical and a Horizontal scan are displayed in a split screen mode and targets can be tracked in these two dimensions at the same time. It is also possible to choose between Horizontal and Horizontal (zoomed) for the Horizontal scan.



Horizontal + Full-circle A-Scope

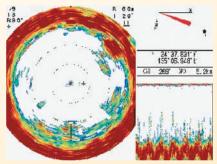


Horizontal + A-Scope

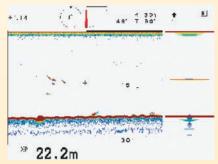
Horizontal + A-scope

This mode can simultaneously display the Horizontal and the Full-circle A-Scope so that echoes can be analyzed in details with the A-Scope mode, while the Horizontal mode swipes the sea around the ship.

It is also possible to choose between two kinds of A-Scope mode: Full-circle A-Scope and A-Scope.



Horizontal + History



Echo sounder + A-Scope

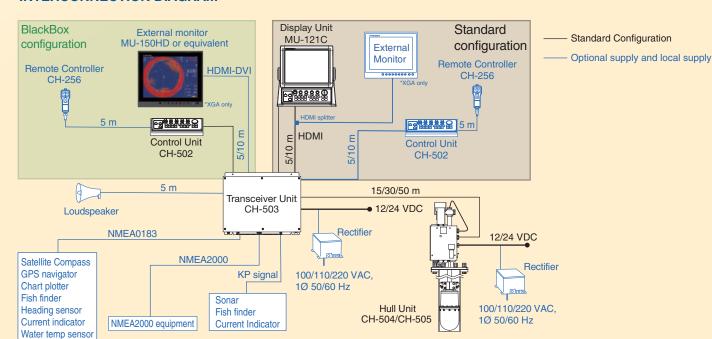
Horizontal + History

Horizontal mode combined with a history mode offers the possibility to look at the past data on a vertical plane, while scanning horizontally around the vessel. It is very useful to grasp the movement of the fish and to know if the target is coming closer.

Echo sounder + A-Scope

To simultaneously display Echo sounder mode and A-Scope mode.

INTERCONNECTION DIAGRAM



SPECIFICATIONS OF MODEL CH-500



DISPLAY UNIT

12.1 inch color LCD, 1024 x 768 (XGA) Screen type Brilliance 0.5 to 950 cd/m² (selectable)

Echo color 32, 16 or 8 colors (selectable) Back-ground color 3 colors (selectable)

Display Mode 1. Horizontal 2. Horizontal (zoomed)

3. Vertical

4. Horizontal/Vertical 5. Horizontal (zoomed)/Vertical

6. Full-circle A-scope 7. Horizontal/Full-circle A-scope 8. Horizontal/A-scope

9. Echo sounder 10. Echo sounder/A-scope 11. Horizontal/History

Echo information Range, Sensitivity, TVG, Tilt angle,

Interference rejection

Sensor information L/L (own ship or cursor), Depth, Bearing, Ship's speed, Track, Water current vector,

Water temperature (external data required) Meter, feet, fathom, pb, HIRO Indication unit

English, Thai, Vietnamese, Chinese, Spanish, Indonesian, Language Malay, Burmese, French, Norwegian, Italian, Japanese

TRANSCEIVER UNIT

60/88/150/180/240 kHz, selected Frequency 0.8 kW to 1.5 kW (depending on frequency), Output power

power reduction function available

Pulse length 0.2 to 20.0 ms, according to range Level: 100 dB max, Distance: 1000 m max.

Horizontal: 10 to 2400 m, 15 steps Range Vertical: 10 to 600 m, 15 steps

Audio output 2 W (8 ohms), Frequency 0.9 to 1.2 kHz

(external speaker required)

HULL UNIT

Vertical mode control

400 mm or 250 mm Transducer travel 30 s at 400 mm travel, 20 s at 250 mm travel Raise/lower time 20 kn or less (15 kn during raise/lower operation) Allowable ship's speed

Horizontal mode control Scanning angle 6° to 360°, 24° step

Scanning center 6° steps, 360° setting available Scanning speed (step angle) 6°, 12°, 15°, 18°, 21°, 24°

Tilt angle -5° to +90° (vertical), 1° step Scanning angle 6° to 180°, 12° step

Scanning center 0° to 180°, 6° step

Scanning step angle Normal: 3°, high-speed: 6° Transceiver beam with 60 kHz : horizontal : 15°/20° vertical : 12°/17° 88 kHz : horizontal : 12°/16° vertical : 10°/13° (Frequency -3 dB/-6 dB)

150 kHz : horizontal : 7°/9° vertical: 7°/9° 180 kHz : horizontal : 7°/9° vertical: 8°/10° 240 kHz : horizontal : 6°/8° vertical: 6°/8° Built-in motion sensor (standard supply)

Stabilization **INTERFACE**

Number of ports Video signal output: 1 port, HDMI, XGA

NMEA0183: 2 ports In/Out, V1.5/2.0/3.0/4.0/4.1, 4800/9600/19200/38400 bps

NMEA2000: 1 port In/Out External KP: 1 port In/Out

Input: CUR, DBS, DBT, DPT, GGA, GLL, GNS, HDG, Data sentences

HDM, HDT, MDA,MTW, RMC, VHW, VTG, ZDA

Output: TLL

POWER SUPPLY

Display/Control/Transceiver unit 12-24 VDC: 4.5-2.2 A Hull unit 12/24 VDC: 2.2/1.1 A (7.2/3.6 A: during raising)

Rectifier 100/110/115/220/230 VAC, (RU-1746B-2, option) 1 phase, 50/60 Hz, 13 A max

Beware of similar products

trademarks or service marks of their respective holders.

ENVIRONMENTAL CONDITION

Display/Transceiver/Control unit -15°C to +55°C Ambient temperature

Hull unit 0°C to +55°C Transducer 0°C to +35°C

Degree of protection Display/Control unit IP55 Transceiver/Hull unit IP22

(Raise/Lower control unit: IP55)

EQUIPMENT LIST

Standard

Display Unit MU-121C Control Unit CH-502 Transceiver Unit CH-503

Hull Unit* CH-504 (400 mm transducer travel)

CH-505 (250 mm transducer travel)

Installation Materials and Spare Parts *Depending on the selected configuration

Option

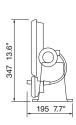
CH-256 Remote Controller Rectifier Unit RU-1746B-2 Control Unit CH-502 CA-151S-ASSY Loudspeaker Display Unit, Installation kit, Cable, Mounting Bracket,

Retraction tank

Display and Control Unit

MU-121C and CH-502 4.0 kg 8.8 lb





Transceiver Unit

CH-503 3.3 kg 7.3 lb



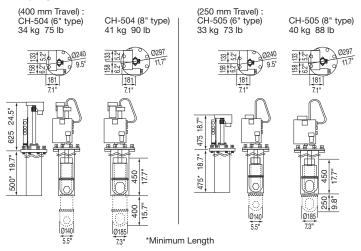
Control Unit (Tabletop Mount)

CH-502 1.3 kg 2.9 lb





Hull Unit



All brand and product names are registered trademarks,

SPECIFICATIONS SUBJECT TO CHANGE WITHOUT NOTICE

FURUNO ELECTRIC CO., LTD. FURUNO U.S.A., INC.

FURUNO PANAMA S.A. **FURUNO (UK) LIMITED**

FURUNO NORGE A/S

FURUNO DANMARK A/S

FURUNO SVERIGE AB FURUNO FINLAND OY

FURUNO POLSKA Sp. Z o.o.

FURUNO DEUTSCHLAND GmbH

FURUNO FRANCE S.A.S. FURUNO ESPAÑA S.A.

FURUNO ITALIA S.R.L. FURUNO HELLAS S.A.

FURUNO (CYPRUS) LTD

FURUNO EURUS LLC

FURUNO SHANGHAI CO., LTD. FURUNO CHINA CO., LTD.

FURUNO SINGAPORE

PT FURUNO ELECTRIC INDONESIA

1-B-18023SK Catalogue No. CA000001213